Scheme of Learning

Year(1

#MathsEveryoneCan





Year 1 | Spring Term | Week 8 to 9 – Measurement: Length & Height



Overview Small Steps

Compare lengths and heights

Measure length (1)

Measure length (2)

NC Objectives

Measure and begin to record lengths and heights.

<u>Compare, describe and solve</u> <u>practical problems for: lengths and</u> <u>heights (for example, long/short, longer/shorter, tall/short, double/half)</u>



Compare Lengths & Heights

Notes and Guidance

Children use and understand the language of length such as long, longer, short, shorter, tall, taller. They recognise this language will change depending on what type of length they are describing and comparing.

Children understand that height is a type of length. They should also be exposed to lengths that are equal to one another.

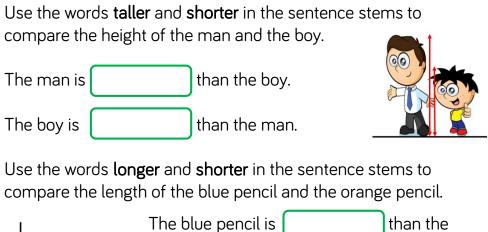
Mathematical Talk

Which person is taller/shorter? Which pencil is shorter/longer?

Are we measuring the height or length of something? What is the same? What is different?

How many different sentences can you make to compare the vehicles? Say them to your partner.

Varied Fluency



The blue pencil is than the orange pencil. The orange pencil is than the blue pencil.

Which pencil is the longest? Which pencil is the shortest?

Compare the vehicles using the words to help you.

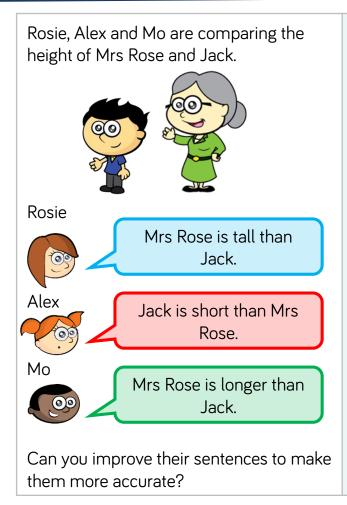


length height longer same taller shorter

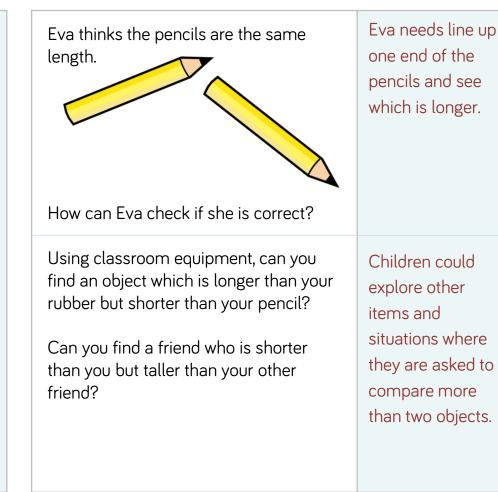


Compare Lengths & Heights

Reasoning and Problem Solving



Possible answer: Rosie – Mrs Rose is **taller** than Jack. Alex – Jack is **shorter** than Mrs Rose. Mo – Mrs Rose is **taller** than Jack. Taller is a better word than longer because we are comparing height.





Measure Length (1)

Notes and Guidance

Children use non-standard units, such as cubes, hands and straws to measure length and height. Ensure children understand the units they use need to be of equal length. Children recognise that longer, non-standard units are more suitable for measuring the length and height of longer/taller objects. Children need to understand that non-standard units should be exactly in line with one end of the object with no gaps between them to get an accurate measurement.

Mathematical Talk

What other things could you use to measure how long a pencil is?

What could you use to measure how tall you are? Is it easier to measure someone lying down or standing up?

What could you use to measure the length of your classroom?

Why is it important to measure in a straight line?

Varied Fluency

Use cubes to measure the length of objects around your classroom. Write a sentence for each object.

- The pencil is cubes long.
- ⁹ Mr White is 5 sticks tall. Choose a suitable piece of equipment to measure how tall your friend is.



- Which is longer your maths book or a lunch box?
 - The

is longer than the

ne


Choose a unit to measure the objects to check you are correct.



Measure Length (1)

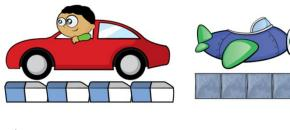
Reasoning and Problem Solving

True or false?

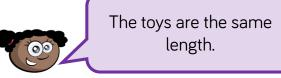


The flower is 8 cubes tall. Explain your answer. False because the cubes should be level with the bottom of the flower. The flower is about 6 cubes tall.

Whitney measures the length of two toys.



She says,



Do you agree with Whitney? Explain your answer. Whitney is wrong. Both toys are 4 units long, but the rubber and the cubes are different lengths so the toys are not the same length.



Measure Length (2)

Notes and Guidance

Children build on prior knowledge of measuring length and height using non-standard units and apply this to measuring using a ruler.

They should be able to understand that objects can vary in length and size, so a standard unit of measurement is required.

It is important that children know to measure from 0 cm.

Mathematical Talk

What do the numbers on the ruler mean? (1 cm etc.)

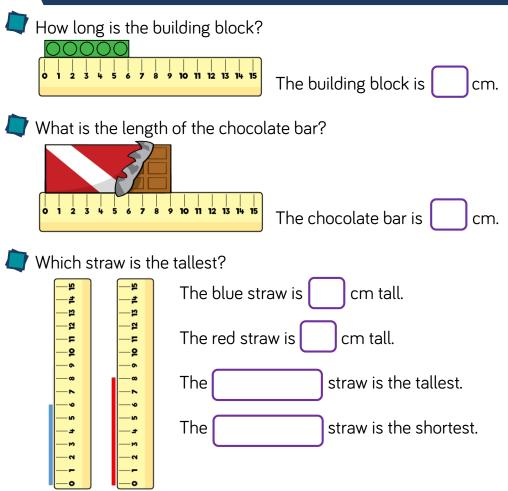
Where should we place the object to start measuring it?

Does the ruler look like anything else we have used? (number line)

Can you count how many cm the _____ measures?

How does using a ruler help us to compare objects?

Varied Fluency





Measure Length (2)

Reasoning and Problem Solving

